

# MORNING MANTRA





# BEARS

WHAT'S FALLI



# Daily Derivatives & Market Report

AUG 28, 2023

## MARKET COMMENTARY



The domestic markets joined global markets run and concluded first trading day of week in green zone. However, markets traded with limited gains throughout the day, as investors maintained risk-averse approach due to weak foreign exchange reserve and FDI data. Traders were seen piling up positions in Banking, and Metal sectors while selling was witnessed in IT sector stocks. As for broader indices, the BSE Mid cap index and Small cap index ended with gains of over half a percent each.

After making positive start, markets turned volatile for little time, as traders were worried after Reserve Bank of India (RBI) in its latest data has said India's foreign exchange reserve fell by \$7.3 billion to a near two-month low of \$595 billion in the week ended August 18, registering the most substantial weekly decline in over six months. However, further markets gained some strength, as investors found support with Finance Minister Nirmala Sitharaman's statement that India's Gross domestic product (GDP) growth in the first quarter of this fiscal (Q1FY24) should be good and that the government's priority is to tame inflation, which has touched a 15-month high. She also said that green shoots of private capital expenditure upcycle can be palpably felt as the government's enhanced capital expenditure is now crowding in private sector investments. Indices continued to trade higher in afternoon session, as sentiments remained upbeat with the commerce ministry's statement that Indian and UK officials will continue their negotiations till the month-end to iron out differences on the proposed free trade agreement (FTA). It said this meeting will be followed by a review at the higher level. However, in last leg of trade, markets trimmed some of their gains but managed to end session above neutral lines.

On the global front, European markets were trading higher amid hopes that U.S. rate hikes are nearing an end. Asian markets ended mostly higher as investors cheered China's stimulus to ease market unrest and drive economic growth. Chinese authorities announced a slew of measures over the weekend to bolster the country's equity markets and fuel an increase in spending. Back home, Finance Minister Nirmala Sitharaman said Jan Dhan Yojana-led interventions and digital transformation have revolutionised financial inclusion in the country, as more than 50 crore people have been brought into the formal banking system with cumulative deposits surpassing Rs 2 lakh crore.

# **MARKET SELFIE**



#### **MARKET SUMMARY**

Domestic Indices	Close	Points	% Change
SENSEX	64996.60	110.09	0.17
NIFTY	19306.05	40.25	0.21
MIDCAP	30899.36	181.45	0.59
SMLCAP	36298.44	242.48	0.67
BSEFMC	18558.43	-51.03	-0.27
AUTO	35114.52	227.31	0.65
POWER	4349.40	27.42	0.63
REALTY	4308.45	40.70	0.95
BSE IT	31145.68	-119.22	-0.38
BANKEX	50049.78	275.29	0.55
OIL GAS	18743.83	36.66	0.20
METAL	21357.54	100.62	0.47
INDIA VIX	12.40	0.32	2.65

#### **ADVANCE - DECLINE**

Index	Advance	Decline	Unchanged

NSE	1527	921	58
BSE	2066	1676	165

#### MARKET TURNOVER (₹ in Crs)

Segment	Current	Previous	Net %
BSE CASH	8190	8258	(1)
NSE CASH	64249	72947	(12)
NSE F&O	19919414	16781468	19

#### **KEY INDICES RATIOS**

INDEX	P/E	P/B	Dividend Yield
NIFTY	22.03	4.43	1.38
SENSEX	23.71	3.52	1.24

# **KEY NUMBERS TRACKER**



#### FII – DII ACTIVITY IN CASH SEGMENT (₹ in Crs)

FII-DII*	Buy	Sell	Net
DII	7711	6447	1264
FII	10235	11629	(1393)

Note: FPI & DII Figures are provisional

D

#### FII ACTIVITY IN DERIVATIVES SEGMENT (₹ in Crs)

FII	Buy	Sell	Net
Index Futures	5160.47	4486.01	674
Index Options	941147.08	941428.47	(281)
Stock Futures	68703.72	68197.63	506
Stock Options	25607.48	25346.88	261

### **PUT-CALL RATIO**

Index	Current	Previous
NIFTY	0.99	0.84
BANK NIFTY	1.05	0.83

DOLI	_AR	IND	EX
------	-----	-----	----

ollar Index	Current	Previous	% Change

DXY	104.03	104.18	-0.15

### **10-YEARS G-SEC YIELD**

Country	Current	Previous	% Change
INDIA	7.181	7.206	-0.35
USA	4.242	4.243	0.00

### KEY COMMODITIES TRACKER (in \$)

Commodity	Current	Change Points	% Change
Gold	1914.37	-0.40	-0.02
Silver	24.16	0.04	0.19
Crude-Oil	79.85	0.02	0.03
Brent-Crude	84.34	-0.14	-0.17

# **CURRENCY FUTURES & INDEX TRENDS TRACKER**



#### **CURRENCY FUTURES**

Expiry	Close	Change Points	% Change
29 AUG-23 USD-INR	82.64	-0.01	-0.01
29 AUG-23 EUR-INR	89.33	-0.01	-0.01
29 AUG-23 GBP-INR	103.98	-0.31	-0.29
29 AUG-23 JPY- INR	56.41	-0.27	-0.48

## **INDICES – SUPPORT-RESISTANCE-PIVOT LEVELS**

				-	
Close	<b>S2</b>	S1	Pivot	R1	R2
19306	19190	19248	19308	19365	19425
64997	64559	64778	64996	65214	65432
19321	19196	19259	19310	19373	19424
44495	44027	44261	44436	44670	44844
30774	30567	30670	30848	30951	31129
38662	38410	38536	38635	38761	38860
11957	11858	11907	11942	11992	12026
12.40	8.32	10.36	11.54	13.58	14.76
	19306 64997 19321 44495 30774 38662 11957	1930619190649976455919321191964449544027307743056738662384101195711858	193061919019248649976455964778193211919619259444954402744261307743056730670386623841038536119571185811907	19306191901924819308649976455964778649961932119196192591931044495440274426144436307743056730670308483866238410385363863511957118581190711942	1930619190192481930819365649976455964778649966521419321191961925919310193734449544027442614443644670307743056730670308483095138662384103853638635387611195711858119071194211992

#### **INDEX TREND ANALYSIS**

Index	Daily	Weekly	Monthly
NIFTY	Sell	NEUTRAL	Buy
SENSEX	Sell NEUTRAL		Buy
NIFTY FUTURES	Sell NEUTRAL		Buy
BANK NIFTY	NEUTRAL	NEUTRAL	Buy
CNX IT	NEUTRAL	Buy	Buy
CNX MIDCAP	Buy	Buy	Buy
CNX SMALLCAP	Buy	Buy	Buy
INDIA VIX	Buy	NEUTRAL	Sell

**SECURITIES BAN IN F&O TRADES FOR 29-08-2022** 

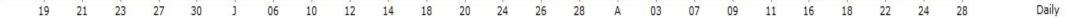
BHEL, ESCORTS, GMRINFRA, HINDCOPPER, IBULHSGFIN,

INDIACEM, MANAPPURAM, RBLBANK, SUNTV



#### NIFTY

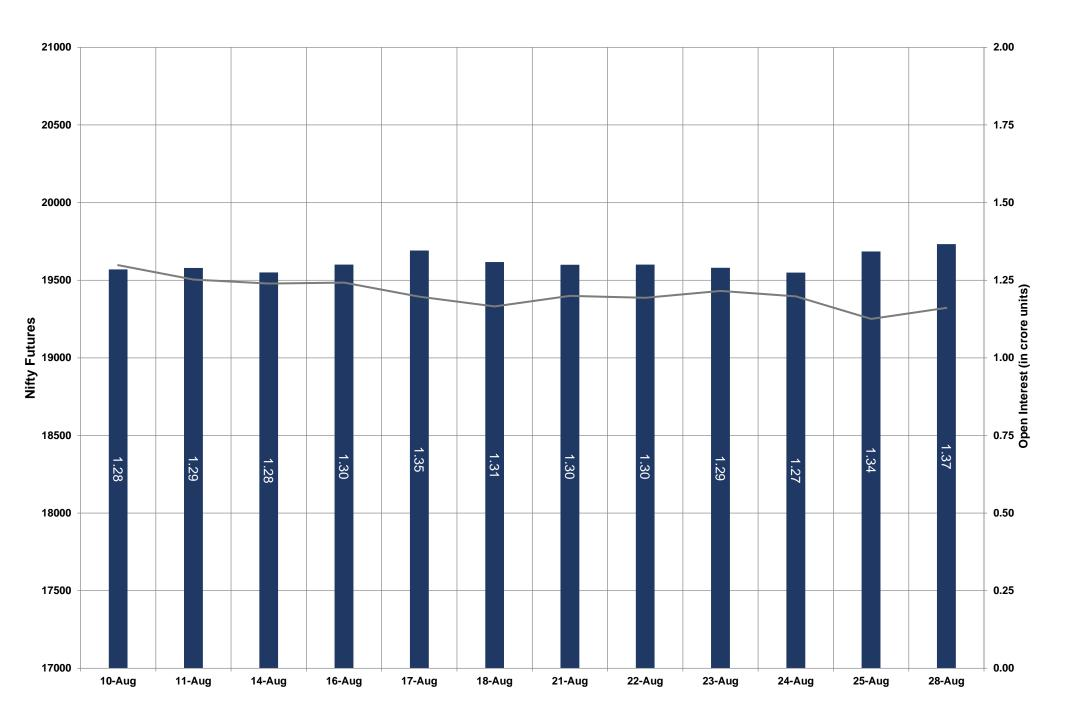


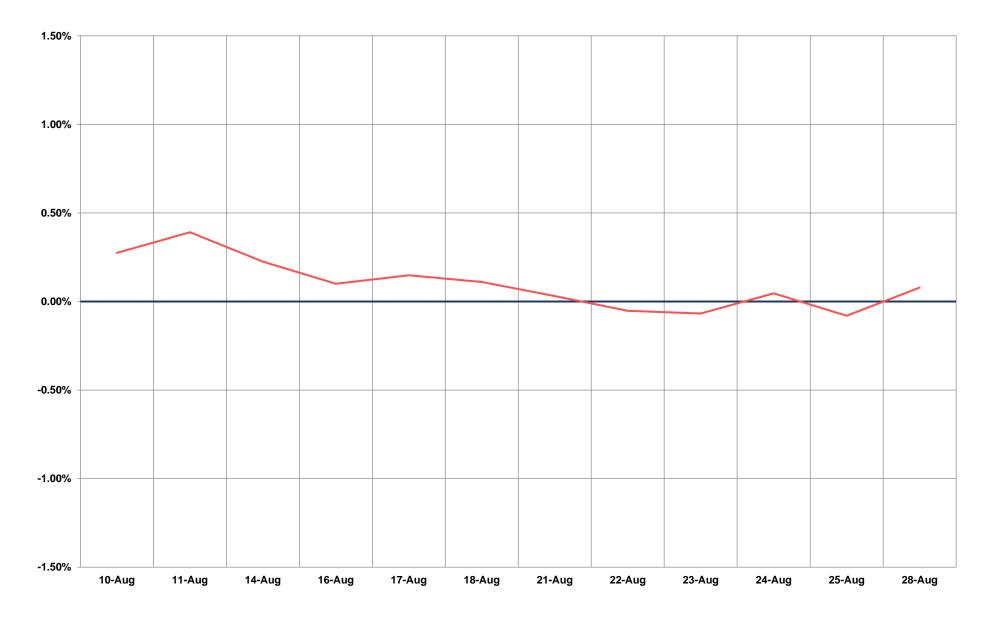


- Nifty Cash = 19306.05 (0.21%)
- Resistance levels = **19550** and **19650**
- Support levels = **19200** and **19050**



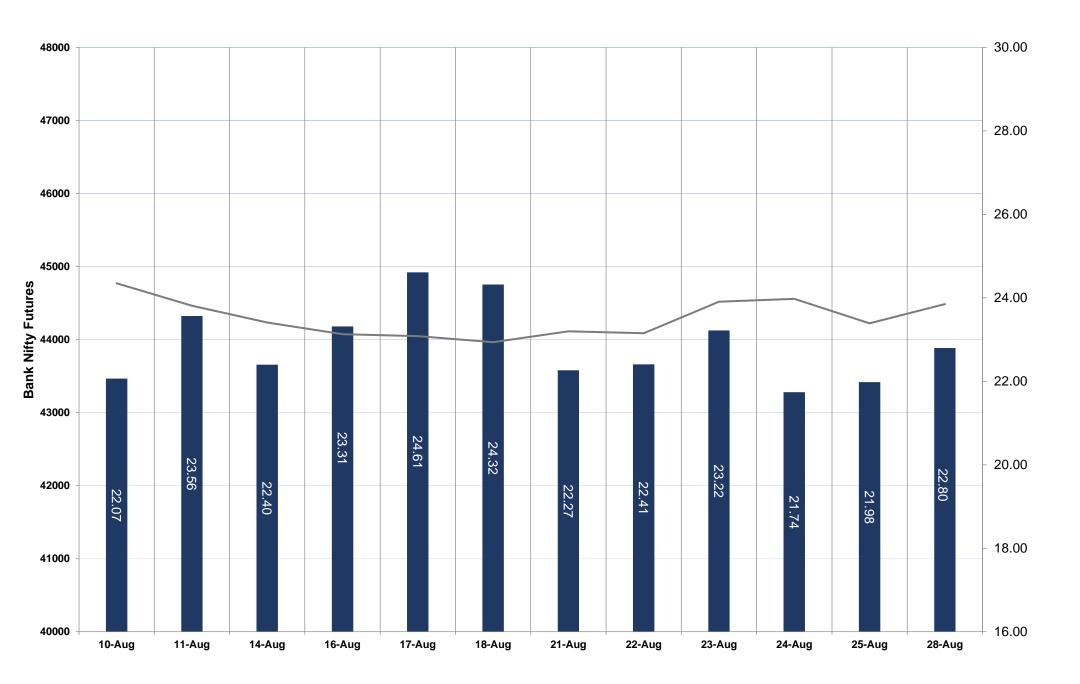
#### **NIFTY FUTURES**

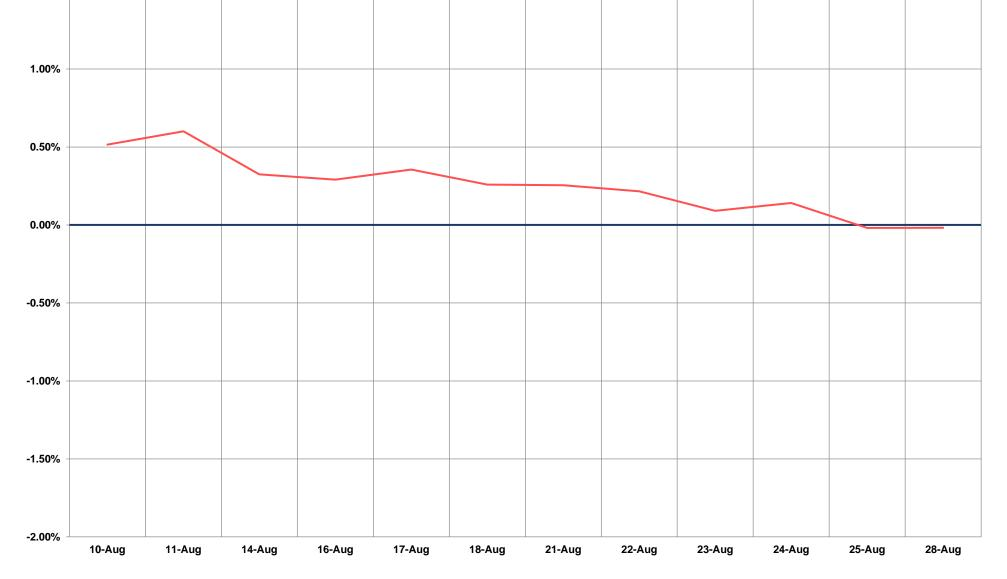






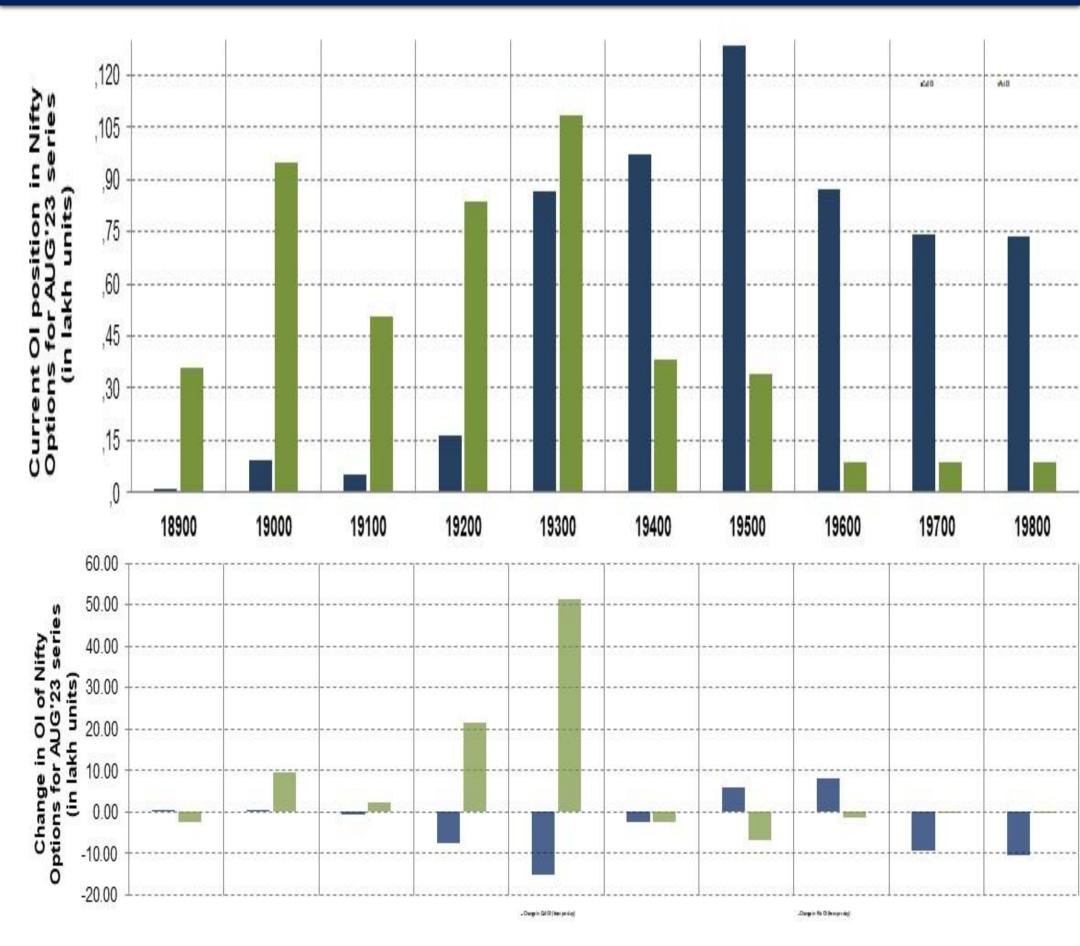
#### **BANK NIFTY FUTURES**







#### **NIFTY OPTIONS**



- Most Active Nifty Call with an addition of 0.79 million in Open Interests is Strike Price of 19600
- Most Active Nifty Put with an addition of 5.11 millions in Open Interests is Strike Price of 19300
- Maximum Open Interest an outstanding was 12.84 millions for Calls at Strike Price of 19500
- Maximum Open Interest an outstanding was 10.86 millions for puts at Strike Price of 19300

#### Disclaimer



The Information provided by SMS or in newsletter or in any document has been prepared by Shah Investor's Home Ltd (SIHL). The Information provided by SMS or in newsletter does not constitute an offer or solicitation for the purchase or sale of any financial instrument or as an official confirmation of any transaction. The information contained herein is from publicly available data or other sources believed to be reliable, but we do not represent that it is accurate or complete and it should not be relied on as such. SIHL or any of its affiliates/ group companies shall not be in any way responsible for any loss or damage that may arise to any person from any error in the information contained in this report or SMS. This Information provided by SMS, reports or in newsletter is provided for assistance only and is not intended to be and must not alone be taken as the basis for an investment decision. The user assumes the entire risk of any use made of this information. Each recipient of this Information provided by SMS, report or in newsletter should make such investigation as it deems necessary to arrive at an independent evaluation of an investment in the securities of companies referred to in this information provided by SMS, report or in newsletter (including the merits and risks involved), and should consult his own advisors to determine the merits and risks of such investment. The investment discussed or views expressed may not be suitable for all investors. This information is strictly confidential and is being furnished to you solely for your information.

The information should not be reproduced or redistributed or passed on directly or indirectly in any form to any other person or published, copied, in whole or in part, for any purpose. The information provided by report or SMS is not directed or intended for distribution to, or use by, any person or entity who is a citizen or resident of or located in any locality, state, country or other jurisdiction, where such distribution, publication, availability or use would be contrary to law, regulation or which would subject SIHL and affiliates/ group companies to any registration or licensing requirements within such jurisdiction. The distribution of this Information provided by SMS or in newsletter in certain jurisdictions may be restricted by law, and persons in whose possession this Information provided by SMS or in newsletter comes, should inform themselves about and observe, any such restrictions. The information given or Information provided by SMS, report or in newsletter is as of the date of the issue date of report or the date on which SMS provided and there can be no assurance that future results or events will be consistent with this information. This information is subject to change without any prior notice. SIHL reserves the right to make modifications and alterations to this statement as may be required from time to time. However, SIHL is under no obligation to update or keep the information current.

Nevertheless, SIHL is committed to providing independent and transparent recommendation to its client and would be happy to provide any information in response to specific client queries. Neither SIHL nor any of its affiliates, group companies, directors, employees, agents or representatives shall be liable for any damages whether direct, indirect, special or consequential including lost revenue or lost profits that may arise from or in connection with the use of the information. Past performance is not necessarily a guide to future performance. The disclosures of interest statements incorporated in the Information provided by SMS, report or in newsletter are provided solely to enhance the transparency and should not be treated as endorsement of the views expressed in the report. The analyst for this report certifies that all of the views expressed in this report accurately reflect his or her personal views about the subject company or companies and its or their securities, and no part of his or her compensation was, is or will be, directly or indirectly related to specific recommendations or views expressed in this report.